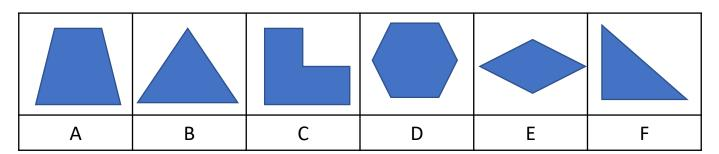


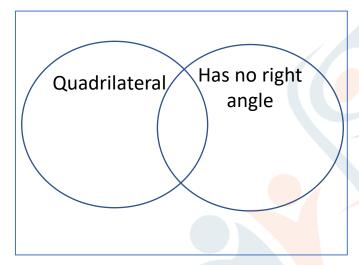
## Data and graphs

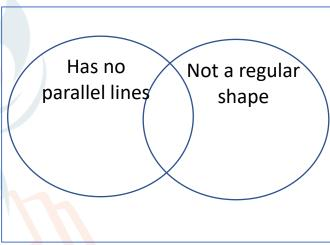
Name - \_ \_ \_ \_ \_

Start time - \_ : \_ End time - \_ : \_ \_

Put the following shapes in the correct places in these both Venn diagrams:







Put the number in the correct places in these Venn diagrams:

15	18	9	11	25	24	16	19

