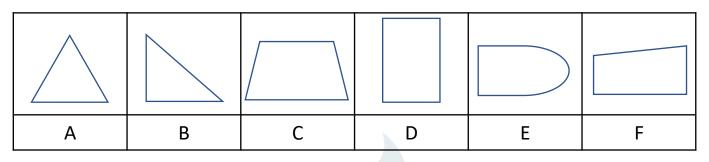


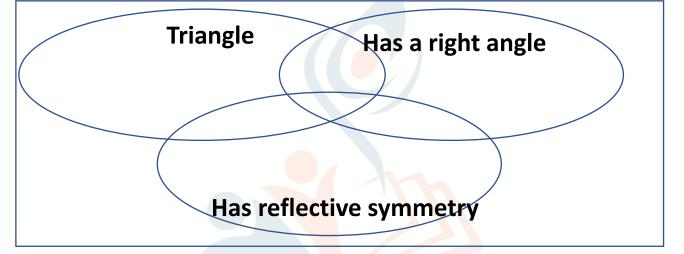
Data and graphs

Name - _ _ _ _ _ _ _

Start time - __: __ End time - __: __

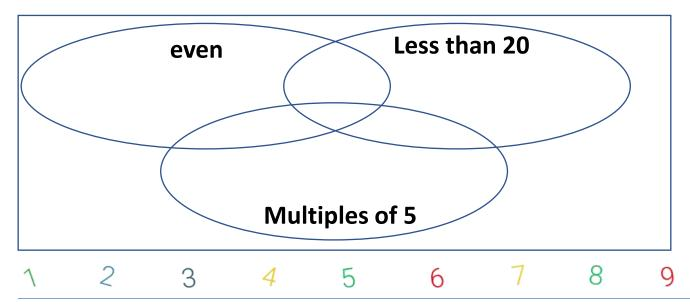
Put the letters representing each shape in the correct places in these Venn diagrams:





Put the number in the correct places in these Venn diagrams:

10 16 22	11	33	25	12	30



www.shreersctutors.com