#### SHREE RSC TUTORS

# Rotations

### Name - \_ \_ \_ \_ \_ \_

#### Start time - \_ \_ : \_ \_

## End time - \_ \_ : \_ \_

Solve the following

 (i) Describe fully the transformation that maps shape E to shape F.
 (ii) Describe fully the transformation that maps shape G to shape H.

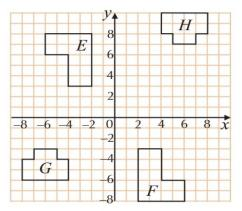
2. (i) Describe fully the transformation that maps shape I to shape J.(ii) Describe fully the transformation that maps shape K to shape L.

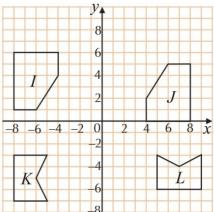
3. (i) Describe fully the transformation that maps shape M to shape N.(ii) Describe fully the transformation that maps shape P to shape Q.

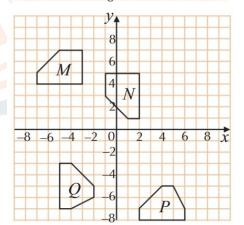
4. a) Describe fully the transformation that maps shape R to shape S.
b) Describe fully the transformation that maps shape R to shape T.
c) Describe fully the transformation that maps shape S to shape T.

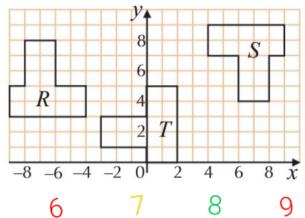
3

2









5